Insights on Canadian Society

Mental disorders and access to mental health care

by Ellen Stephenson

Release date: September 22, 2023





Statistics Canada Statistique Canada



How to obtain more information

For information about this product or the wide range of services and data available from Statistics Canada, visit our website, www.statcan.gc.ca.

You can also contact us by

Email at infostats@statcan.gc.ca

Telephone, from Monday to Friday, 8:30 a.m. to 4:30 p.m., at the following numbers:

Statistical Information Service
 National telecommunications device for the hearing impaired
 1-800-263-1136
 1-800-363-7629

• Fax line 1-514-283-9350

Standards of service to the public

Statistics Canada is committed to serving its clients in a prompt, reliable and courteous manner. To this end, Statistics Canada has developed standards of service that its employees observe. To obtain a copy of these service standards, please contact Statistics Canada toll-free at 1-800-263-1136. The service standards are also published on www.statcan.gc.ca under "Contact us" > "Standards of service to the public."

Note of appreciation

Canada owes the success of its statistical system to a long-standing partnership between Statistics Canada, the citizens of Canada, its businesses, governments and other institutions. Accurate and timely statistical information could not be produced without their continued co-operation and goodwill.

Published by authority of the Minister responsible for Statistics Canada

© His Majesty the King in Right of Canada, as represented by the Minister of Industry, 2023

All rights reserved. Use of this publication is governed by the Statistics Canada Open Licence Agreement.

An HTML version is also available.

Cette publication est aussi disponible en français.

by Ellen Stephenson

Overview of the study

Using data from the 2022 Mental Health and Access to Care Survey, this article provides updated prevalence estimates for some of the most common mental disorders, including mood, anxiety, and substance use disorders. These results are compared to those from the previous 2012 and 2002 Canadian Community Health Survey – Mental Health cycles. The 2022 survey was collected from March to July 2022. This article also describes some key aspects of mental health care services in Canada. The analysis is focused on who Canadians turn to for mental health care, the role of virtual care in mental health care, and the types of mental care where the unmet needs for care are the largest.

- The percentage of Canadians aged 15 years and older who met the diagnostic criteria for a major depressive episode, bipolar disorder, and generalized anxiety disorder has increased in the past 10 years, whereas the prevalence of alcohol use disorders has decreased, and the prevalence of other substance use disorders (including cannabis) has remained stable.
- Youth (ages 15-24), especially women, were most likely to have met diagnostic criteria for a mood or anxiety disorder based on their symptoms in the 12 months before the survey.
- The prevalence of mood, anxiety, and substance use disorders was generally lower among South Asian, Chinese, Filipino, and Black people in Canada when compared to non-racialized, non-Indigenous¹ people, although there were some variations in the magnitude of the differences depending on the type of disorder.
- About half of the people who met diagnostic criteria for a mood, anxiety, or substance use disorder talked to a health professional about their mental health in the 12 months before the survey.
- Among those who met diagnostic criteria for a mood, anxiety, or substance use disorder in the 12 months before the survey, 1 in 3 reported unmet or partially met needs for mental health care services.
- Unmet needs for counselling or psychotherapy were higher than unmet needs for medication or information about mental health.

Introduction

Mental health challenges are a common experience. Most people will experience periods of better or worse mental health throughout their lives. However, some people will experience symptoms that are more severe, persist for a longer period, and impact their ability to function in everyday life. These people may meet the diagnostic criteria for a specific mental illness or mental disorder. Mental disorders are characterized by disruptions in thinking, mood, or behaviour and are associated with distress and impaired functioning.² There are many different types of mental disorders, including

mood disorders, anxiety disorders, posttraumatic stress disorder, schizophrenia, eating disorders, and substance use disorders.

Several studies have reported declines in population mental health over the past decade.³ With the onset of the COVID-19 pandemic in 2020,⁴ some of these trends in mental health were exacerbated even further. In Canada,⁵ as well as other countries,⁶ large increases in the symptoms of depression and anxiety were observed in 2020 and 2021. These increases in symptoms of depression and anxiety were found to be especially pronounced among women⁷ and younger people.⁸ However, there

is limited information about the extent to which these increases in symptoms have resulted in a larger number of people who meet the diagnostic criteria for specific mental disorders. There were also increased strains on health care workers and challenges with access to health care services that may have contributed as well.

This study provides an update on the prevalence of specific mental disorders and mental health care in Canada using data from the Mental Health and Access to Care Survey (MHACS) that was collected in 2022. The study addresses two key research questions: I) how many Canadians meet diagnostic criteria for specific mood, anxiety, and substance use disorders? and 2) Are those with a mental disorder getting the mental health care they need? The results will cover who Canadians turn to for mental health

care, the role of *virtual* care¹³ in mental health care, and the types of mental health care where the unmet needs for care are the largest.

MHACS did not cover all forms of mental illness, but instead focused on identifying people who met the diagnostic criteria 14 for some of the most common mental disorders. Overall, this study found that more than 5 million people in Canada met the diagnostic criteria for the following disorders: a major depressive episode, bipolar disorders, generalized anxiety disorder, social phobia (social anxiety disorder), alcohol use disorder. cannabis use disorder, and other substance use disorders. To assess changes in the prevalence of these disorders over time, the estimates from MHACS were compared to the prevalence estimates from previous surveys completed in 200215 and 2012.16

More Canadians met criteria for a mood or anxiety disorder in 2022 than in 2012

The prevalence of selected mood and anxiety disorders was found to have increased substantially over the past 10 years (Table 1). The percentage of Canadians aged 15 years and older who met diagnostic criteria for generalized anxiety disorder in the 12 months before the survey doubled from 2.6% to 5.2% between 2012 and 2022. Similar increases were observed for the 12-month prevalence of major depressive episodes, from 4.7% in 2012 to 7.6% in 2022 and bipolar disorders, from 1.5% in 2012 to 2.1% in 2022. These increases in the prevalence of mood and anxiety disorders were even larger among youth (see box "Young women were the most likely to have met diagnostic criteria for a mood or anxiety disorder").

Table 1
Change in the prevalence of selected mental disorders from 2012 to 2022

		2022					
	·	95% confiden	95% confidence intervals				
Past 12 months	percentage	upper bound	lower bound	percentage _	upper bound	lower bound	
Major depressive episode	4.7	5.1	4.3	7.6*	8.3	6.9	
Bipolar disorder	1.5	1.7	1.3	2.1*	2.5	1.8	
Generalized anxiety disorder	2.6	2.8	2.3	5.2*	5.8	4.7	
Social phobia ¹	3.0	3.2	2.7	7.1*	7.7	6.4	
Alcohol use disorder	3.2	2.8	3.5	2.2*	2.6	1.8	
Cannabis use disorder	1.3	1.1	1.5	1.4	1.8	1.2	
Other drug use disorder	0.7	0.5	0.8	0.5	8.0	0.4	
Lifetime							
Major depressive episode	11.3	11.9	10.7	14.0*	14.9	13.2	
Bipolar disorder	2.6	2.9	2.3	3.4*	3.9	3.0	
Generalized anxiety disorder	8.7	9.3	8.2	13.3*	14.2	12.5	
Social phobia ¹	8.1	8.5	7.7	14.6*	15.5	13.7	
Alcohol use disorder	18.1	18.9	17.3	16.7*	17.7	15.7	
Cannabis use disorder	6.8	7.4	6.3	6.8	7.6	6.2	
Other drug use disorder	4.0	4.4	3.6	3.6	4.3	3.1	

 $^{^{\}star}$ significantly different (p <0.05) from 2012

Sources: Statistics Canada, Mental Health and Access to Care Survey, 2022. Statistics Canada, Canadian Community Health Survey - Mental Health, 2012. Statistics Canada, Canadian Community Health Survey: Mental Health and Wellbeing, 2002.

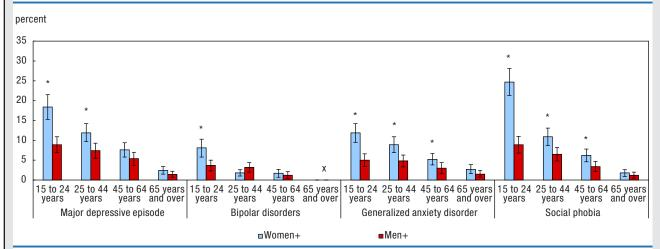
^{1.} Social phobia was not measured in 2012. The percentage based on the most recent data available is reported and comes from 2002.

Young women were the most likely to have met diagnostic criteria for a mood or anxiety disorder

Some of the largest changes in the prevalence of mood and anxiety disorders over the past 10 years were observed among women ^{17,18} aged 15-24 years old. The 12-month prevalence of generalized anxiety disorder among young women tripled from 3.8% in 2012 to 11.9% in 2022. Similarly, the prevalence of a major depressive episode in the past 12 months increased among young women, doubling from 9.0% in 2012 to 18.4% in 2022. The 12-month prevalence of a manic, hypomanic, or depressive episode among young women with a history of bipolar disorders also increased from 2.3% in 2012 to 8.1% in 2022.

Prevalence estimates in 2012 are not available for social phobia, though comparisons with 2002 suggests an increase. In 2002, 6.1% of women aged 15 to 24 met the criteria for social phobia. In 2022, the 12-month prevalence was 4 times higher, with 24.7% of women aged 15 to 24 years old meeting diagnostic criteria for social phobia. Although some of these changes may be related to increased stress during the COVID-19 pandemic, declines in mental health among youth were observed well before 2020. Across all the mood and anxiety disorders that were assessed in 2022, the 12-month prevalence rates were consistently highest among younger women (Chart 1).





 $[\]boldsymbol{x}$ suppressed to meet the confidentiality requirements of the $\textit{Statistics}\,\textit{Act}$

Notes: Error bars represent the 95% confidence interval of the prevalence estimates. The category "women+" includes women (and/or girls), as well as some non-binary persons. The category "men+" includes men (and/or boys), as well as some non-binary persons.

Source: Statistics Canada. Mental Health and Access to Care Survey. 2022.

Substance use disorders did not follow the same trends as anxiety and mood disorders

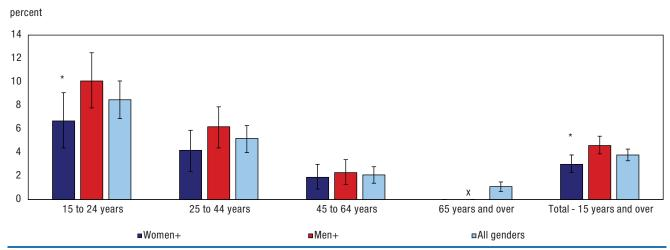
Changes in substance use and availability can affect the prevalence of substance use disorders. ²¹ In contrast to mood and anxiety disorders, the prevalence of substance use disorders did not increase from 2012 to 2022 (Table I). The percentage of Canadians aged 15 years and older who met diagnostic criteria

for alcohol use disorders in the past 12 months decreased from 3.2% to 2.2% from 2012 to 2022. This decrease was primarily driven by a change among young men²² aged 15 to 24 years old. The percentage of young men aged 15 to 24 who met the diagnostic criteria for an alcohol use disorder in the 12 months prior to the survey decreased from 10.7% in 2012 to 4.8% in 2022. This is consistent with other data showing declines in heavy drinking among young men during this period.²³

Despite increases in cannabis use observed over the past decade, ²⁴ the 12-month prevalence of cannabis use disorders remained stable at 1.4% in 2022 (1.3% in 2012), as did the prevalence of other substance use disorders at 0.5% in 2022 (0.7% in 2012). Like in 2012, ²⁵ the 2022 data show that substance use disorders were more prevalent among men compared to women, and occurred most often among youth and young adults (Chart 2).

^{*} significant difference (p <0.05) between men and women in the same age group

Chart 2 12-month prevalence of substance use disorders, by age and gender, 2022



x suppressed to meet the confidentiality requirements of the Statistics Act

Notes: Error bars represent the 95% confidence intervals. The category "women+" includes women (and/or girls), as well as some non-binary persons. The category "men+" includes men (and/or boys), as well as some non-binary persons.

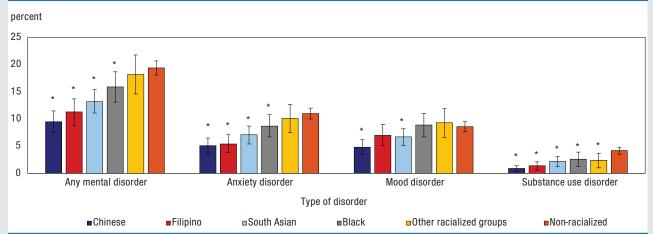
Source: Statistics Canada, Mental Health and Access to Care Survey, 2022.

Prevalence of mood, anxiety, and substance use disorders among racialized populations

The prevalence of mood, anxiety, and substance use disorders was generally lower among South Asian, Chinese, Filipino, and Black people in Canada when compared to non-racialized, non-Indigenous²⁶ people, although there were some variations in the magnitude of the differences depending on the type of disorder (Chart 3).

This could be related to socio-cultural differences in willingness to report symptoms of mental illness or the stigma associated with mental illness.²⁷ Other Statistics Canada surveys have found a similar pattern of results using measures of positive mental health (i.e., very good or excellent self-rated mental health).²⁸

Chart 3 12-month prevalence of mental disorders among racialized and non-racialized Canadians aged 15 and older, 2022



^{*} significant difference (p <0.05) with the non-racialized group

Note: Error bars represent the 95% confidence intervals of the prevalence estimates.

Source: Statistics Canada, Mental Health and Access to Care Survey, 2022.

 $^{^{\}star}$ significant difference (p <0.05) between men and women in the same age group

Half of the people who met diagnostic criteria for a mood, anxiety, or substance use disorder have not talked to a health professional about their mental health in the past year

There are many different types of health care providers that provide mental health care or who can support those with needs for mental health care. In Canada, this

includes family physicians or general practitioners, psychiatrists, nurses, psychologists, psychotherapists, social workers, and counsellors, among others.²⁹ Accessing mental health care services often involves talking to one of these professionals.

Among the 18.3% of Canadians aged 15 years and older who met diagnostic criteria for a mood, anxiety, or substance use disorder in the 12

months before the survey, about half (48.8%) reported that they had talked to a health professional about their mental health in the past year. They were most likely to report having talked to a family doctor or general practitioner (32.4%). Fewer people reported talking to a mental health care specialist such as a psychiatrist, psychologist, or psychotherapist (Table 2).

Table 2
Percentage of Canadians who talked to a health care professional about their mental health in the past 12 months, by profession and presence of a mental disorder, 2022

	Talked to any	health prof	essional		a family physeral practition		Talked to a psychiatrist			
	percentage	95% confidence intervals			95% confid interva			95% confidence intervals		
		upper bound	lower bound	percentage	upper bound	lower bound	percentage	upper bound	lower bound	
People <i>with</i> a mood, anxiety, or substance use disorder	48.8	51.9	45.6	32.4	35.3	29.4	12.7	14.9	10.5	
People <i>without</i> a mood, anxiety, or substance use disorder All Canadians	10.3 16.8	11.3 17.7	9.4 15.9	5.8 10.1	6.5 10.8	5.1 9.3	1.4 3.3	1.8 3.8	1.0 2.8	

	Talked t	o a psycholo	gist		a social wo or psychoth	,	Talked to a nurse			
		95% confidence intervals			95% confidence intervals			95% confidence intervals		
	percentage	upper bound	lower bound	percentage	upper bound	lower bound	percentage	upper bound	lower bound	
People <i>with</i> a mood, anxiety, or substance use disorder	11.4	13.3	9.5	21.0	23.6	18.5	5.2	6.7	3.7	
People <i>without</i> a mood, anxiety, or substance use disorder All Canadians	2.2 3.7	2.6 4.2	1.8 3.3	3.0 6.1	3.5 6.7	2.5 5.5	0.8 1.6	1.0 1.9	0.5 1.2	

Note: People with a mood, anxiety, or substance use disorder includes those who met diagnostic criteria for these disorders within the past 12 months. People without a mood, anxiety, or substance use disorder may have other mental disorders or subclinical symptoms requiring support from a health care professional.

Source: Statistics Canada. Mental Health and Access to Care Survey. 2022.

With the onset of the COVID-19 pandemic, virtual modes of healthcare delivery were greatly expanded. Among Canadians who talked to a health professional about their mental health, the majority did so in-person (57.0%) or over the

telephone (51.4%). Video calls were also used, but this varied based on the type of provider (Table 3). More people who talked to a psychiatrist (25.3), psychologist (45.1%), or social worker, counsellor, or psychotherapist (37.6%) reported

using video, compared to those who talked to a family doctor or general practitioner (5.1%) or a nurse (9.7%). It is possible that some forms of treatment, like psychotherapy, are more amenable to the use of video for appointments.³¹

Table 3
Format of care delivery among Canadians who talked to a health professional about their mental health in the past 12 months, by provider type, 2022

	In-person			Telephone			Video			Text Messaging		
		95% confidence intervals			95% confidence intervals			95% confidence intervals			95% confidence intervals	
		upper	lower		upper	lower		upper	lower		upper	lower
Type of health care provider	percentage	bound	bound	percentage	bound	bound	percentage	bound	bound	percentage	bound	bound
Any health professional	57.0	60.2	53.8	51.4	54.5	48.4	27.7	30.5	24.9	3.3	4.5	2.2
Family doctor or general practitioner	58.8	63.0	54.7	53.4	57.5	49.3	5.1	6.9	3.3	1.9	3.1	0.6
Psychiatrist	49.2	56.2	42.2	48.8	56.2	41.4	25.3	31.3	19.3	Х	Х	Х
Psychologist	40.7	47.1	34.3	26.7	32.3	21.1	45.1	51.6	38.5	3.0	5.1	1.0
Social worker, psychotherapist,												
or counsellor	41.8	47.0	36.5	38.4	43.4	33.3	37.6	32.8	42.4	3.4	5.2	1.7
Nurse	54.6	65.1	44.1	45.2	55.6	34.8	9.7	16.6	2.8	X	Х	Х

x suppressed to meet the confidentiality requirements of the Statistics Act

Notes: "Any health professional" includes any one of the five groups listed below. The formats of care delivery are not mutually exclusive. A person could report having talked to a health professional in-person, over the telephone, by video, and through text messaging if each of these were used at least once within the past 12 months. **Source:** Statistics Canada, Mental Health and Access to Care Survey, 2022.

Many people who met diagnostic criteria for a mental disorder reported needing more counselling or psychotherapy than they received

People who met diagnostic criteria for mood, anxiety, or substance use disorders were more likely to report having received counselling (43.8%), than medication (36.5%) or information (32.0%) for their mental health. However, they also

reported greater unmet needs for counselling services, relative to medication or information needs (Table 4).

Six in 10 (58.8%) people who met diagnostic criteria for a mood, anxiety, or substance use disorder in the 12 months preceding the survey reported needing counselling or psychotherapy services, but only 43.8% reported receiving some counselling or psychotherapy services. Among those who did receive counselling or psychotherapy,

64.3% felt that their needs for mental health counselling services were met. This suggests that even when people with mental disorders do access mental health care, it is often unsuccessful in meeting all their perceived needs. Almost all the people who received medication for their mental health (92.0%) reported that their needs for medication were met. The availability and accessibility of medication and counselling services are likely influenced by different factors.³²

Table 4
Unmet needs for mental health care among people with mood, anxiety, or substance use disorders, 2022

	Partially met needs			Fully un	met nee	ds		partially on the contract of t	•
	95% confidence intervals			_	95% confid interv	ence	_	95% confidence intervals	
		upper	lower		upper	lower		upper	lower
Type of care	percentage	bound	bound	percentage	bound	bound	percentage	bound	bound
Information	6.1	7.7	4.4	11.7	13.8	9.5	17.7	20.3	15.1
Medication	2.9	4.0	1.9	4.1	5.4	2.8	7.0	8.7	5.4
Counselling	15.6	18.0	13.2	14.9	17.1	12.7	30.5	33.4	27.7
All types	25.8	28.7	22.9	10.9	12.8	8.9	36.6	39.7	33.6

Notes: Partially met needs means that some care was received but there was a perceived need for more of that type of care. For "All types", any type of care could have been received and any type of care could be needed. Fully unmet needs means that no care of that type was received, but there was a perceived need for that type of care. For "All types", no type of care could have been received and any type of care could be needed. "All types of care" includes information, medication, counselling, or other mental health care that was received. **Source:** Statistics Canada, Mental Health and Access to Care Survey, 2022.

Conclusion

Findings from the Mental Health and Access to Care Survey suggest in 2022, there were more than 5 million people in Canada who were experiencing significant symptoms of mental illness. Impacts of the COVID-19 pandemic on population health and access to health services are among the many factors that may have contributed to the high prevalence of mental illness observed. However, declines in population mental health were evident in Canada before the start of the COVID-19 pandemic.³³

There were large increases in the prevalence of mood and anxiety disorders, compared to data collected in 2012. This finding is consistent with findings from other countries.³⁴ Given the high prevalence rates observed among youth, more research is needed to understand the unique mental health challenges facing young people today. Adolescence and young adulthood are known to be

developmental periods in which the risk for mood and anxiety disorders is heightened.35 However, there is a growing body of research that suggests that the prevalence of major depression and anxiety disorders among youth today is higher than it was for previous generations.36 The effects of the pandemic on mental health were also greater for young people compared to older age cohorts.37 As we move beyond the COVID-19 pandemic,³⁸ it will be important to continue monitoring whether the prevalence of mood and anxiety disorders continues to remain high or even continues to increase. In addition, future studies on the prevalence and trends in mood and anxiety disorders should examine differences within and across vulnerable populations, such as the 2SLGBTQ+ population.³⁹

The results of this study indicate that not all needs for counselling and psychotherapy services are met. There are often long wait times for community mental health counselling, ⁴⁰ as well as additional barriers to the affordability and

accessibility of these services.41 Family physicians remain the most common source of support for people seeking professional help for mental health. 42 Family physicians also spend much of their time treating anxiety and depression these are among the most common reasons for an appointment with a family physician.43 Administrative health data suggest that primary care providers have seen an increase in visits for mental health concerns since 2020,44 especially among children and adolescents.45 Increasing the supply of health care providers who focus on mental health and have specific training in this area is one of many possible solutions to improve access to mental health care in Canada.46 However, disparities in health insurance coverage for medications⁴⁷ and counselling services⁴⁸ will also need to be addressed.

Ellen Stephenson is an analyst for the Centre for Population Health Data at Statistics Canada.

Data sources, methods, and definitions

Data sources

The primary data source was the Mental Health and Access to Care Survey (MHACS), a survey of Canadians ages 15 years and older living in the 10 provinces. The survey was completed by 9,861 respondents from March 17 to July 31, 2022. The sample was selected from the population that completed the long-form questionnaire of the 2021 Census. To evaluated changes in the prevalence of specific mental disorders over time, data from the 2012 Canadian Community Health Survey Mental Health and 2002 Canadian Community Health Survey: Mental Health and Wellbeing⁵⁰ were also used.

MHACS was administered using an interviewer-assisted electronic questionnaire (iEQ), which differs from to 2012 and 2002 versions of the survey which were administered in person. Excluded from the survey's coverage are: persons living on reserves and other Aboriginal settlements, full-time members of the Canadian Forces, and persons living in collective dwellings, such as institutional residences.

Definitions

Mental disorders

MHACS used a modified version of the World Health Organization - Composite International Diagnostic Interview (WHO-CIDI)⁵¹ to classify people with select mood, anxiety, or substance use disorders. Although this is not a clinical diagnosis, this is a standardized instrument that is used to assess mental disorders in population surveys according to the Diagnostic and Statistical Manual of Mental Disorders version IV (DSM-IV) criteria.⁵² A fifth edition of the DSM was published in 2013 and the revised classification of disorders might affect some prevalence estimates; however, a revised version WHO-CIDI was not available at the time of the survey collection. To facilitate comparison, the same definitions were used for social phobia in 2002⁵³ and for all the other disorders in 2012.⁵⁴

Prevalence estimates for each disorder included both whether diagnostic criteria were met at any point in the lifetime (lifetime prevalence) or within the 12 months before completing the survey (12-month prevalence). This study used 12-month prevalence estimates when evaluating use of mental health care services among people with mental disorders.

Diagnostic criteria for the following disorders were assessed:

Mood disorders

- o Major depressive episode (depression): is identified as a period of 2 weeks or more with persistent depressed mood or loss of interest in normal activities, as well as other symptoms including: decreased energy, changes in sleep and appetite, impaired concentration, feelings of hopelessness, or suicidal thoughts.
- o Bipolar disorder: includes respondents who meet the criteria for bipolar I disorder or hypomanic episode, which includes bipolar II disorder. It is characterized by at least 7 days (or fewer if hospitalized) of exaggerated feelings of elevated or irritable mood plus a certain number and combination of other manic symptoms such as racing thoughts, talking more than usual, excessive

spending, decreased need for sleep, increased pleasure seeking activity, or exaggerated self-confidence. Many people also experience at least one depressive episode.

· Anxiety disorders

- Generalized anxiety disorder is identified by a pattern of frequent, persistent worry and excessive anxiety about several events or activities lasting at least 6 months along with other symptoms.
- Social phobia (social anxiety disorder) is characterized by a persistent, irrational fear of situations in which the person may be closely watched and judged by others, as in public speaking, eating, or using public facilities.
- Substance use disorders include both substance abuse and substance dependence. They can be further subdivided based on the substance involved.
 - o Substance abuse is characterized by a pattern of recurrent use where at least one of the following occurs: failure to fulfill major roles at work, school or home, use in physically hazardous situations, recurrent alcohol or drug related problems, and continued use despite social or interpersonal problems caused or intensified by alcohol or drugs.
 - o Substance dependence is when at least three of the following occur in the same 12 month period: increased tolerance, withdrawal, increased consumption, unsuccessful efforts to quit, a lot of time lost recovering or using, reduced activity, and continued use despite persistent physical or psychological problems caused or intensified by alcohol or drugs.
 - o **Alcohol use disorder** includes those who met the criteria for abuse or dependence of alcohol.
 - o *Cannabis use disorder* includes those who met the criteria for abuse or dependence of cannabis.
 - Other drug use disorder (excluding cannabis): includes those who met the criteria for abuse or dependence of substances such as club drugs, cocaine, heroin, solvents, prescription drugs used for nonmedical reasons, and any other illicit drugs.

Mental health care by provider type and format of care delivery

All respondents were asked "During the past 12 months, have you seen or talked on the telephone or over the Internet to any of the following people about problems with your emotions, mental health or use of alcohol or drugs?"

- Psychiatrist
- Family doctor or general practitioner
- Psychologist
- Nurse
- · Social worker, counsellor, or psychotherapist
- Family member
- Friend
- Co-worker, supervisor, or boss
- Other Specify

The first five response options were used to define those who had talked to a health professional about their mental health in the past 12 months.

For each health professional selected above, respondents were asked how they talked with that person. They could select any of the following options that applied to them: a) in person, b) over the telephone (voice only), c) using video on a phone, tablet or computer or d) text message or written chat.

Perceived needs for mental health care

The assessment of unmet needs for mental health care was based on questions adapted from the Perceived Need for Care Questionnaire (PNCQ).⁵⁵

On MHACS, all respondents were asked if they had received four main types of help:

- Information about the problems, treatments or available services
- Medication.
- Counselling, therapy or help for problems with personal relationships
- 4. "other" types of help.

They were then asked if they felt they needed each of the types of help they had not received and if they felt they needed more of the types of help they had received.

For each type of help, four groups were created:

A. No need - people who were not receiving help and felt that they had no need for it;

- B. Need fully met people who were receiving help and felt that it was adequate;
- C. Need partially met people who were receiving help, but not as much as they felt they needed;
- D. Need not met people who were not receiving help, but felt that they needed it.

A composite variable was created with the same four categories to define perceived needs for all types of help.

Strengths and limitations of using surveys to study mental health and access to care

The data used in this study rely on the accuracy of the survey respondents' self-reports. Current mental health status may bias the recall of mental health symptoms and health care that was received in the past.⁵⁶ It is also possible that those who received treatment and experienced improvements in their mental health will not be captured among those who currently meet diagnostic criteria for a mental disorder. Administrative data are not subject to these self-report biases and can provide information about on use of mental health services and diagnoses of mental disorders in clinical settings. However, an important strength of MHACS is that these data can be used to estimate the burden of mental illness in the entire population, not just those who have accessed health care services or who have received a formal diagnosis. This study showed that many people with clinically significant symptoms have not even talked to a health care provider about their mental health.

Notes

- 1. In this release, data on 'racialized groups' is measured with the 'visible minority' variable. The 'non-racialized group' is measured with the category 'Not a visible minority' of the variable, excluding Indigenous respondents. For the purpose of this study, Indigenous respondents are not part of the racialized group, nor the non-racialized group. "Visible minority" refers to whether or not a person belongs to one of the visible minority groups defined by the Employment Equity Act. The Employment Equity Act defines visible minorities as "persons, other than Aboriginal peoples, who are non-Caucasian in race or non-white in colour." The visible minority population consists mainly of the following groups: South Asian, Chinese, Black, Filipino, Latin American, Arab, Southeast Asian, West Asian, Korean and Japanese.
- 2. See Mental disorders (who.int).
- See Garriguet, 2021; Wiens et al., 2020; Twenge et al., 2019; Winkler et al, 2022.
- 4. WHO Director-General's opening remarks at the media briefing on COVID-19 11 March 2020.
- 5. See Survey on COVID-19 and Mental Health, February to May 2021; Shields et al., 2021.
- See Castaldelli-Maia et al, 2021; Racine et al, 2022; Winkler et al, 2022; Kessler et al, 2022.
- 7. See Sun et al, 2023; Aknin et al, 2022.
- See Survey on COVID-19 and Mental Health, February to May 2021; Shields et al., 2021; Kessler et al, 2022.
- 9. See Patten et al, 2021.
- See Experiences of health care workers during the COVID-19 pandemic, September to November 2021.
- See Pharmaceutical access and use during the pandemic;
 Survey on Access to Health Care and Pharmaceuticals
 During the Pandemic, March 2020 to May 2021.
- 12. See "Data Sources" and MHACS User guide for details.
- 13. Virtual care has been defined as any interaction between patients and/or members of their circle of care, occurring remotely, using any forms of communication or information technologies, with the aim of facilitating or maximizing the quality and effectiveness of patient care. See Virtual care in Canada | CIHI.

- 14. See "Definitions" for more information about the diagnostic criteria used.
- 15. <u>Canadian Community Health Survey Mental Health</u> and Well-being, 2002.
- 16. Canadian Community Health Survey Mental Health, 2012.
- 17. Gender was not collected in the 2002 and 2012 surveys. Therefore, the sex variable from 2002 and 2012 and the two-category gender variable from 2022 are combined in this analysis. Although sex and gender refer to two different concepts, the introduction of gender is not expected to have a significant impact on data analysis and historical comparability, given the small size of the transgender and non-binary populations. For additional information on changes of concepts over time, please consult the Age, Sex at Birth and Gender Reference Guide.
- 18. Given that the non-binary population is small, data aggregation to a two-category gender variable is sometimes necessary to protect the confidentiality of responses. In these cases, individuals in the category "non-binary persons" are distributed into the other two gender categories. Unless otherwise indicated in the text, the category "men" includes men, as well as some non-binary persons, while the category "women" includes women, as well as some non-binary persons. A fact sheet on gender concepts, Filling the gaps: Information on gender in the 2021 Census, is also available.
- 19. See Survey on COVID-19 and Mental Health, February to May 2021; Kindred & Bates, 2023.
- See Garriguet, 2021; Wiens et al., 2020; and Twenge et al., 2019.
- 21. See for example, Lake et al, 2019.
- 22. See Notes 16 and 17 about gender variable.
- 23. See Garriguet, 2021; <u>Canadian Alcohol and Drugs</u> Survey (CADS): summary of results for 2019.
- 24. See Rotterman, 2019.
- 25. See Pearson, Janz & Ali, 2013.

- 26. In this release, data on 'racialized groups' is measured with the 'visible minority' variable. The 'non-racialized group' is measured with the category 'Not a visible minority' of the variable, excluding Indigenous respondents. For the purpose of this study, Indigenous respondents are not part of the racialized group, nor the non-racialized group. "Visible minority" refers to whether or not a person belongs to one of the visible minority groups defined by the Employment Equity Act. The Employment Equity Act defines visible minorities as "persons, other than Aboriginal peoples, who are non-Caucasian in race or non-white in colour." The visible minority population consists mainly of the following groups: South Asian, Chinese, Black, Filipino, Latin American, Arab, Southeast Asian, West Asian, Korean and Japanese.
- See Krendl & Pescosolido, 2020; Bardwell & Dimsdale, 2001 and Paulhaus and Vazire, 2007.
- 28. See Self-rated mental health decreases after another year of the COVID-19 pandemic.
- 29. See A profile of selected mental health and substance use health care providers in Canada, 2021.
- 30. See Virtual care: Use of physician mental health services in Canada.
- 31. See Fernandez et al, 2021.
- 32. See O'Donnell et al, 2017.
- 33. See Garriguet, 2021; Wiens et al., 2020.
- 34. See Winkler et al, 2022; Kessler et al, 2022.
- 35. See Jaworska & MacQueen, 2015.
- 36. See Twenge, 2020; Bor et al, 2014.
- 37. See Shields et al., 2021; Klaiber et al, 2020; Kessler et al, 2022.

- 38. On May 5, 2023 the World Health Organization declared that COVID-19 is no longer a global health emergency. See WHO chief declares end to COVID-19 as a global health emergency | UN News.
- 39. Other research has shown that members of the 2LGBTQ2S+ community are at higher risk for poor mental health outcomes. See for example, Kingsbury & Arim, 2023 and Gilmour, 2019.
- See Wait times for community mental health counselling | CIHI.
- 41. See Moroz et al, 2020.
- 42. See Canadian Mental Health Association, 2018.
- 43. See Finley et al, 2018; Stephenson et al, 2021.
- 44. See Virtual care: Use of physician mental health services in Canada.
- 45. See Saunders et al, 2022.
- 46. See Moroz et al, 2020.
- 47. See Pharmaceutical access and use during the pandemic
- 48. See Moroz et al, 2020.
- 49. <u>Canadian Community Health Survey Mental Health,</u> 2012.
- 50. <u>Canadian Community Health Survey Mental Health and Well-being, 2002.</u>
- 51. See Andrews & Peters, 1998.
- 52. Diagnostic and statistical manual of mental disorders, 4th ed.
- 53. See Shields, 2005.
- 54. See Pearson, Janz & Ali, 2013.
- 55. See Meadows et al, 2000.
- 56. See Rhodes & Fung, 2004; Schmier & Halpern, 2006.

References

- Aknin, Lara B., Jan-Emmanuel De Neve, Elizabeth W. Dunn, Daisy E. Fancourt, Elkhonon Goldberg, John F. Helliwell, Sarah P. Jones, Elie Karam, Richard Layard, Sonja Lyubomirsky, Andrew Rzepa, Shekhar Saxena, Emily M. Thornton, Tyler J. VanderWeele, Ashley V. Whillans, Jamil Zaki, Ozge Karadag and Yanis Ben Amor. 2022. "Mental Health During the First Year of the COVID-19 Pandemic: A Review and Recommendations for Moving Forward." Perspectives on Psychological Science, Vol. 17, no 4, pp. 915–936.
- Andrews, G. and L. Peters. 1998. "The psychometric properties of the Composite International Diagnostic Interview. Soc Psychiatry Psychiatr Epidemiol." Vol. 33, pp. 80–88.
- Bardwell, Wayne A. and Joel E. Dimsdale. 2001. "The Impact of Ethnicity and Response Bias on the Self-Report of Negative Affect." Journal of Applied Biobehavioral Research. Vol. 6, pp. 27-38.
- Bor W, Dean Angela J., Jacob Najman and Reza Hayatbakhsh. 2014. "Are child and adolescent mental health problems increasing in the 21st century? A systematic review." Australian & New Zealand Journal of Psychiatry, Vol. 48, no 7, pp. 606-616.
- Canadian Institute for Health Information. 2021. "A profile of selected mental health and substance use health care providers in Canada, 2021."
- Canadian Institute for Health Information. 2022. "Virtual care: Use of physician mental health services in Canada."
- Canadian Institute for Health Information. 2023. "Wait Times for Community Mental Health Counselling."
- Canadian Mental Health Association. 2018. Mental Health in the Balance: Ending the Health care disparity in Canada.
- Castaldelli-Maia, J., Megan Marziali, Ziyin Lu and Silvia Martins. 2021. "Investigating the effect of national government physical distancing measures on depression and anxiety during the COVID-19 pandemic through meta-analysis and meta-regression." Psychological Medicine, Vol. 51, no 6, pp. 881-893.
- Cortes, Kassandra and Leah Smith. 2022. "Pharmaceutical access and use during the pandemic." Insights on Canadian Society. Statistics Canada Catalogue no. 75-006-X.
- Fernandez, Ephrem, Yilma Woldgabreal, Andrew Day, Tuan Pham, Bianca Gleich and Elias Aboujaoude. 2021. "Live psychotherapy by video versus in-person: A meta-analysis of efficacy and its relationship to types and targets of treatment." Clinical Psychology & Psychotherapy, Vol. 28, no 6, pp. 1535–1549.

- Derek S. Finley, Caitlyn R., Chan. Scott Christina Korownyk, Michael Garrison, R. Kolber, Sandra Campbell, Dean T. Eurich, Adrienne J. Lindblad, Ben Vandermeer and G. Michael Allan. 2018. "What are the most common conditions in primary care?" Canadian Family Physician, Vol. 64, no 11, pp. 832-840.
- Garriguet, Didier 2021. "Chapter 1: Health of youth in Canada." Portrait of Youth in Canada: Data Report, Statistics Canada Catalogue no. 42-28-001.
- Gilmour, Heather. 2019. "Sexual orientation and complete mental health." Health Reports, Statistics Canada Catalogue no. 82-003-X.
- Health Canada. 2019. <u>Canadian Alcohol and Drugs Survey</u> (CADS): summary of results for 2019.
- Jaworska, Natalia and Glenda MacQueen. 2015. "Adolescence as a unique developmental period."

 J Psychiatry Neurosci, Vol. 40, no 5 pp. 291-293.
- Klaiber, Patrick Jin H. Wen, Anita DeLongis and Nancy L. Sin. 2021. "The Ups and Downs of Daily Life During COVID-19: Age Differences in Affect, Stress, and Positive Events." The Journals of Gerontology: Series B. Vol. 76, no 2, pp. 30–37.
- Kessler, Ronald, Wai Tat Chiu, Irving H. Hwang, Victor Puac-Polanco, Nancy A. Simpson, Hannah N. Zioborwski and Alan M. Zaslavsky. 2022. "Changes in Prevalence of Mental Illness Among US Adults During Compared with Before the COVID-19 Pandemic." Psychiatric Clinics, Vol. 45, no 1, pp. 1-28.
- Kindred Reuben and Glen W. Bates. 2023. "The Influence of the COVID-19 Pandemic on Social Anxiety: A Systematic Review." International Journal of Environmental Research and Public Health, Vol. 20, no 3, p. 2362.
- Krendl, Anne C. and Bernice A. Pescosolido. 2020. "Countries and Cultural Differences in the Stigma of Mental Illness: The East—West Divide." Journal of Cross-Cultural Psychology, Vol. 51, no 2, pp. 149–167.
- Lake, Stephanie, Thomas Kerr, Dan Web, Rebecca Haines-Saah, Benedikt Fischer, Gerald Thomas, Zach Walsh, Mark A. Ware, Evan Wood and M.-J. Milloy. 2019. "Guidelines for public health and safety metrics to evaluate the potential harms and benefits of cannabis regulation in Canada." Drug and alcohol review, Vol. 38, no 6, pp. 606-621.
- Meadows, G., Harvey, C., Fossey, E. and P. Burgess. 2000. "Assessing perceived need for mental health care in a community survey: development of the Perceived Need for Care Questionnaire (PNCQ)." Soc Psychiatry Psychiatr Epidemiol., Vol. 35, pp. 427–435.

- Moroz, Nicolas, Isabella Moroz and Monika Slovenic D'Angelo. 2020. "Mental health services in Canada: Barriers and cost-effective solutions to increase access." Canadian College of Health Leaders.
- O'Donnell, Siobhan, Maria Syoufi, Wayne Jones, Kathryn Bennett and Louise Pelletier. 2017. "Use of medication and psychological counselling among Canadians with mood and/or anxiety disorders." Health Promot Chronic Dis Prev Can, Vol. 37, no 5, pp. 160-171.
- Patten, Scott B., Stanley Kutcher, David Streiner, David Gratzer, Paul Kurdyak and Lakshmi Yatham. 2021. "Population Mental Health and COVID-19: Why Do We Know So Little?" The Canadian Journal of Psychiatry, Vol. 66, no 9, pp. 782-784.
- Paulhaus, Delroy L. and Samine Vazire. 2007. "Chapter 13: The Self-Report Method." Handbook of Research Methods in Personality Psychology (ed. R.W. Robins, R.C. Fraley, R.F. Kruger), Guilford Press.
- Pearson, Caryn, Teresa Janz and Jennifer Ali. 2013. "Mental and substance use disorders in Canada." Statistics Canada Catalogue no. 82-624-X.
- Racine Nicole, Brae Anne McArthur, Jessica E. Cooke, Rachel Eirich, Jenney Zhu and Sheri Madigan. 2021. "Global Prevalence of Depressive and Anxiety Symptoms in Children and Adolescents During COVID-19: A Meta-analysis." JAMA Pediatr., Vol. 175, no 11, pp. 1142–1150.
- Rhodes, Anne E and Kinwah Fung. 2004. "Self-reported use of mental health services versus administrative records: care to recall?" Int. J. Methods Psychiatr. Res., Vol. 13, pp. 165-175.
- Rotermann, Michelle. 2019. "Analysis of trends in the prevalence of cannabis use and related metrics in Canada. Health Reports." Statistics Canada Catalogue no. 82-003-X.
- Saunders Natasha Ruth, Paul Kurdyak, Therese A Stukel et al. 2022. "Utilization of Physician-Based Mental Health Care Services Among Children and Adolescents Before and During the COVID-19 Pandemic in Ontario, Canada." JAMA Pediatr.
- Shields, Margot, Lil Tonmyr, Andrea Gonzalez, Murray Weeks, Su-Bin Park, Anne-Marie Robert, Dawn-Li Blair and Harriet L. MacMillan. 2021. "Original quantitative research Symptoms of major depressive disorder during the COVID-19 pandemic: results from a representative sample of the Canadian population." Health Promotion and Chronic Disease Prevention in Canada: Research, Policy and Practice.
- Shields, Margot. 2005. "Social anxiety disorder: Much more than shyness." Canadian Social Trends, Statistics Canada Catalogue no. 11-008.

- Schmier, Jordana K. and Michael T. Halpern. 2004. "Patient recall and recall bias of health state and health status." Expert Review of Pharmacoeconomics & Outcomes Research, Vol. 4, no 2, pp. 159-163.
- Statistics Canada. 2021a (September 27). "Survey on COVID-19 and Mental Health, February to May 2021." The Daily.
- Statistics Canada. 2021b (November 11). "Survey on Access to Health Care and Pharmaceuticals During the Pandemic, March 2020 to May 2021." The Daily.
- Statistics Canada. 2022a (June 3). "Experiences of health care workers during the COVID-19 pandemic, September to November 2021." The Daily.
- Statistics Canada. 2022b (June 7). "Self-rated mental health decreases after another year of the COVID-19 pandemic." The Daily.
- Stephenson, Ellen, Debra A. Butt Jessica Gronsbell, Catherine Ji, Braden O'Neill, Noah Crampton and Karen Tu. 2021. "Changes in the top 25 reasons for primary care visits during the COVID-19 pandemic in a high-COVID region of Canada." PlosOne.
- Sun, Ying, Yin Wu, Suiqiong Fan, Tiffany Dal Santo, Letong Li, Xiaowen Jiang et al. 2023. "Comparison of mental health symptoms before and during the covid-19 pandemic: evidence from a systematic review and meta-analysis of 134 cohorts." BMJ.
- Twenge, Jean M, Bell Cooper, Thomas Joiner, Mary Duffy and Sarah Binau. 2019. "Age, Period, and Cohort Trends in Mood Disorder Indicators and Suicide-Related Outcomes in a Nationally Representative Dataset, 2005–2017." Journal of Abnormal Psychology.
- Weins, K, A Bhattarai, P. Pedram, A. Doris, J. Williams, A. Bullock, and S. Pattern. 2020. "A growing need for youth mental health services in Canada: examining trends in youth mental health from 2011 to 2018." Epidemiology and Psychiatric Sciences. 29.
- Winkler, P., T. Formanek, K. Mlada, A. Kagstrom, Z. Mohrova, P. Mohr and L. Csemy. 2020. "Increase in prevalence of current mental disorders in the context of COVID-19: analysis of repeated nationwide cross-sectional surveys." Cambridge University Press.
- World Health Organization. 2022. "Mental Disorders."
- World Health Organization. 2020. "WHO Director-General's opening remarks at the media briefing on COVID-19 - 11 March 2020."